

Electrical Fatal Incident Data

Australia & New Zealand 2016 - 2017

This Report Covers:

- Definitions
- Summary of 2016-2017 year
- Trend Analysis
- Series of graphs & tables for data supplied covering the period 1 July 2000 to 30 June 2017
 - 1. Regional Fatalities
 - 2. Fatalities involving Network Assets
 - 3. Fatalities involving Consumer Installations and Equipment
 - 4. Tables Fatal Electrical Accidents since July 2000
 - 5. Tables Summary of Electrical Fatality Reports 2016-17

Definitions

"Consumer Installation" All parts of an electrical installation past

the point of supply on the consumer

side.

"Distribution or Supply

Equipment"

Equipment used in the generation, transmission, supply or distribution of

electricity.

"Electrical Fatal Incident" Any fatal event that results from an

electrical shock, electrical burn or electrical arc burn except if linked to the

initial event of a natural disaster,

criminal activity or suicide.

"Electrical Worker" A person who carries out electrical work

and is licensed or authorised to do so.

"General Public" A person who is not doing any work as

part of his or her employment or under a contract of work, or training at the time

the incident occurs

"Misuse/Interference" To damage, mishandle or use equipment

in a way that it is not intended, or for

what it is designed.

"Non Electrical Worker" A person who is in the process of

carrying out their occupation and is not

an electrical worker.

"Supply Worker" A person who is employed by a network

operator.

"Work Practice" The process or method by which work

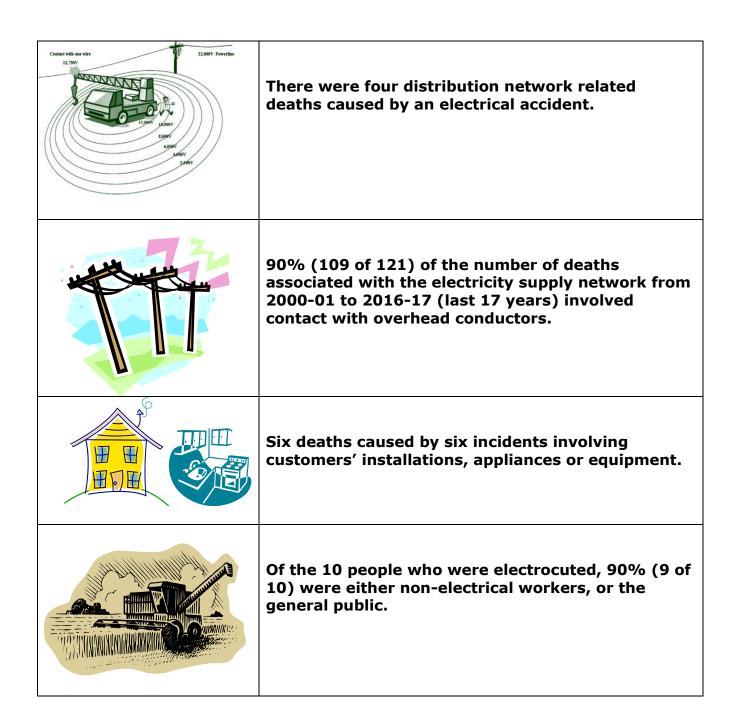
is carried out.

Summary of 2016-2017 year

This report covers the 12 month period from 1 July 2016 to 30 June 2017. It is based on details of incidents reported to electrical safety regulators in Australia and New Zealand.

10 electrical deaths from 10 incidents were recorded in Australia and New Zealand in 2016-17. This is equivalent to 0.35 deaths per million people (dmp) which is 0.3 dmp lower the last year.

All of 10 deaths occurred in Australia.



Trend Analysis

Electrical fatality information from the last 17 years (2000-01 to 2016-17) has been analysed for trends and frequency.

The electrical deaths over 17 years continue to show a decrease from an average (three years) of 1.79 deaths per million people (dmp) in 2000-01 to 0.47 in 2016-17. An average rate of reduction is 0.08 dmp.

In Australia, the reduction is from 1.87 to 0.52 (0.079 per year) dmp, while for New Zealand the reduction is from 1.39 to 0.22 (0.069 per year).

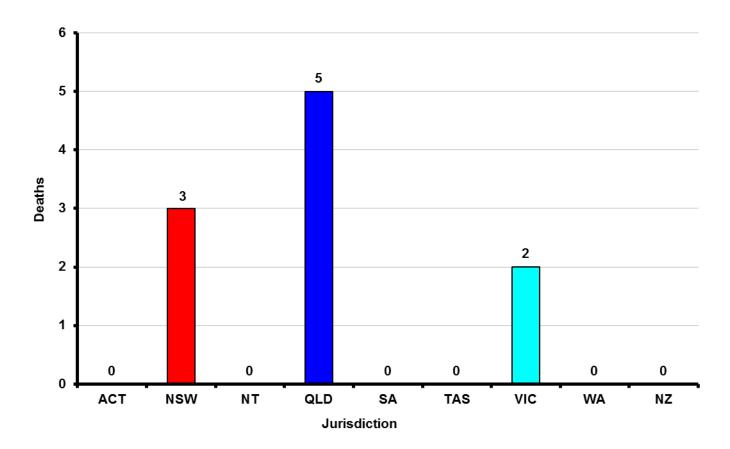
The most electrical deaths associated with electricity networks are as a result of working on or near energised overhead conductors. 90% (109 of 121) of electrical deaths associated with electricity supply networks involved overhead conductors.

Consumer appliances/equipment were involved in little over twice (247) the number of deaths than the electricity supplier assets (121). Also, there was a large variation in the number of deaths involving consumer equipment from one year to the next than in deaths involving electrical supplier assets. The dmp continued to decline over the last 17 years for both consumer and supplier assets.

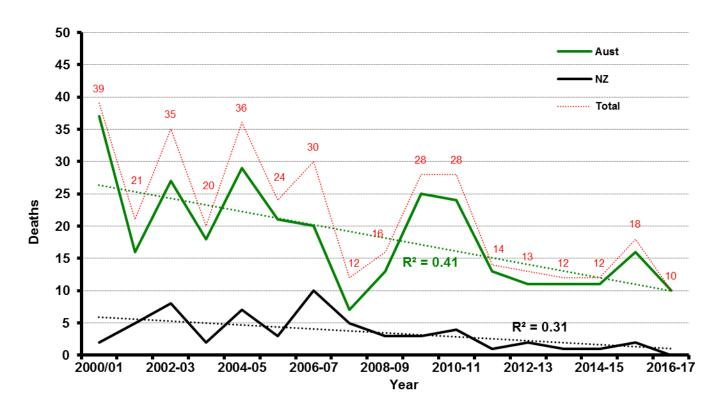
This report presents the information in a series of charts and tables.

1. Regional Fatalities

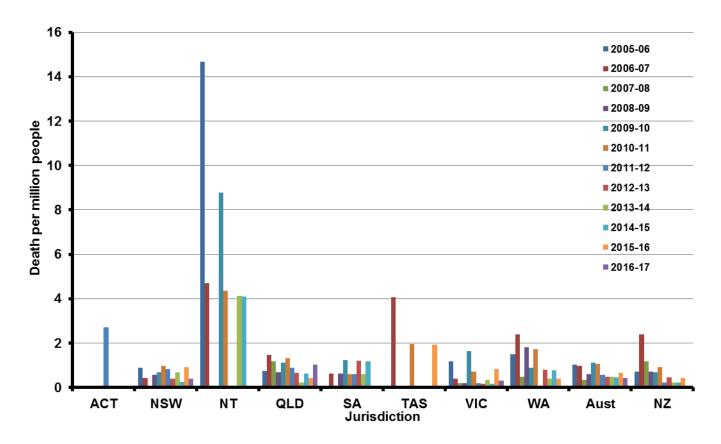
GRAPH 1.1 Electrical Deaths in Australia and New Zealand - 2016-17



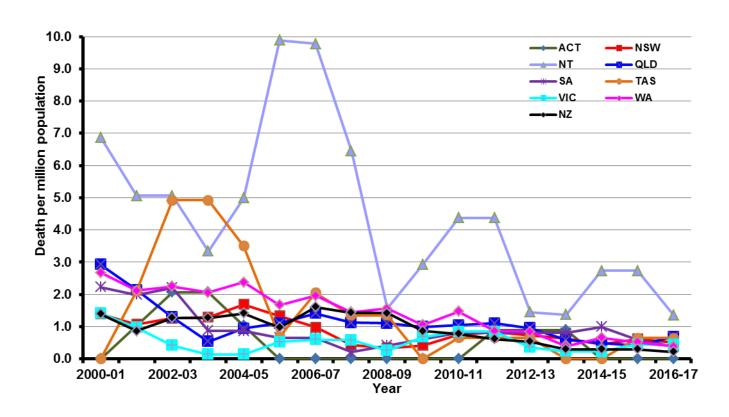
GRAPH 1.2 Number of Electrical Deaths in Australia and New Zealand



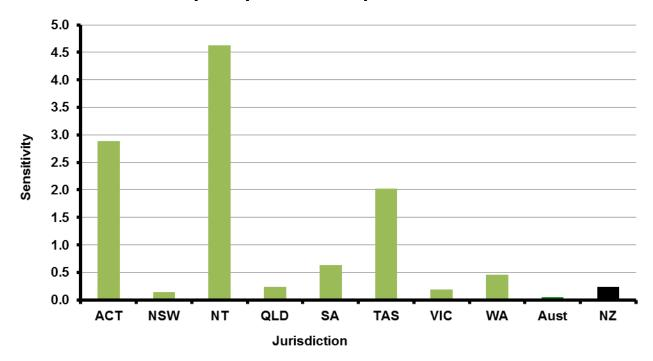
GRAPH 1.3 Electrical Deaths per Million People from 2005-06



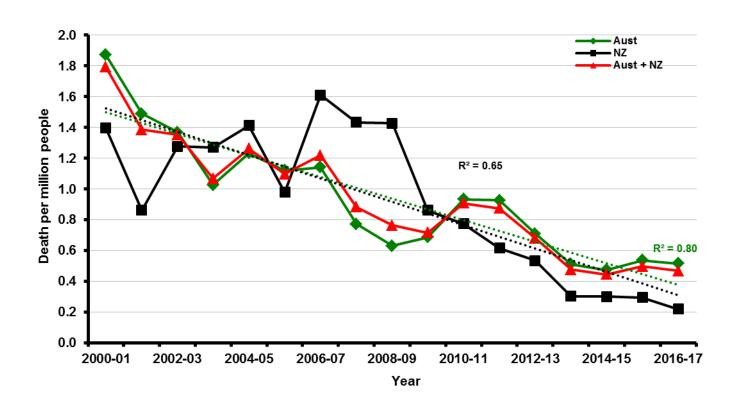
GRAPH 1.4 Trend in Electrical Deaths (Three Year Moving Average per Million People)



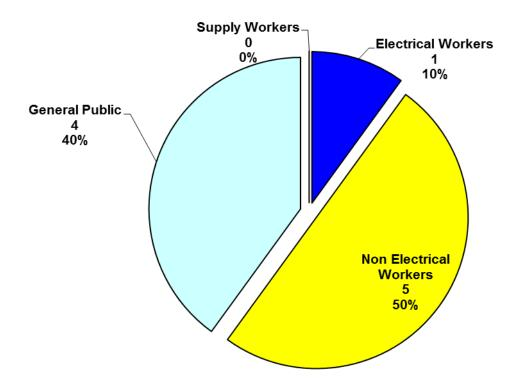
GRAPH 1.5 Sensitivity Analysis for Fatality Rate



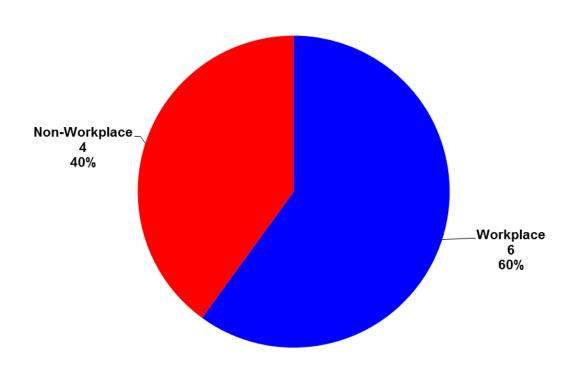
GRAPH 1.6 Trend in Electrical Deaths (Three Year Moving Average per Million Population) in Australia and New Zealand



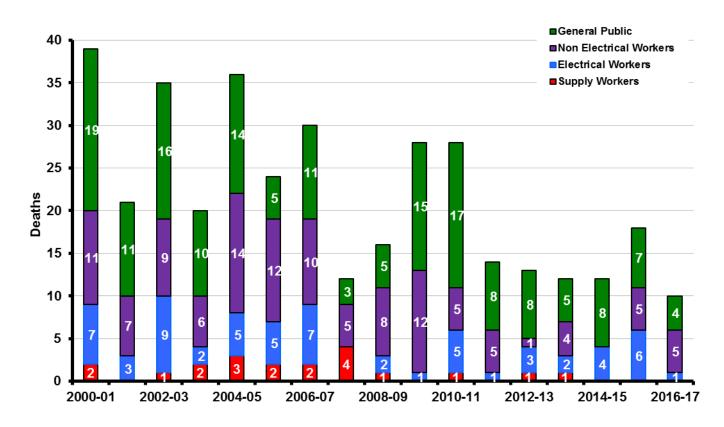
GRAPH 1.7 Australia and New Zealand Victim Categories – 2016-17



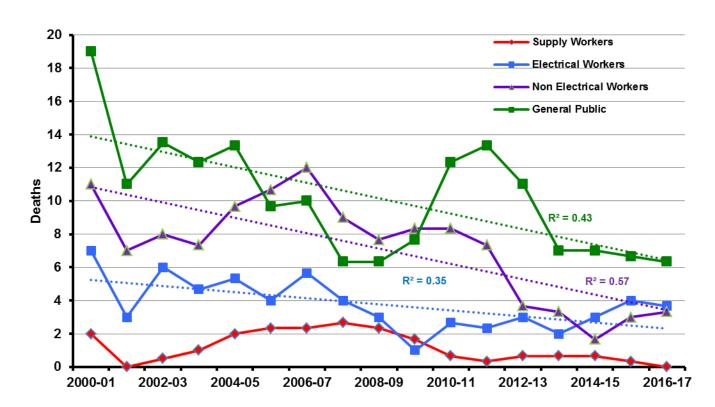
GRAPH 1.8 Electrical Deaths: Workplace versus Non-Workplace – 2016-17



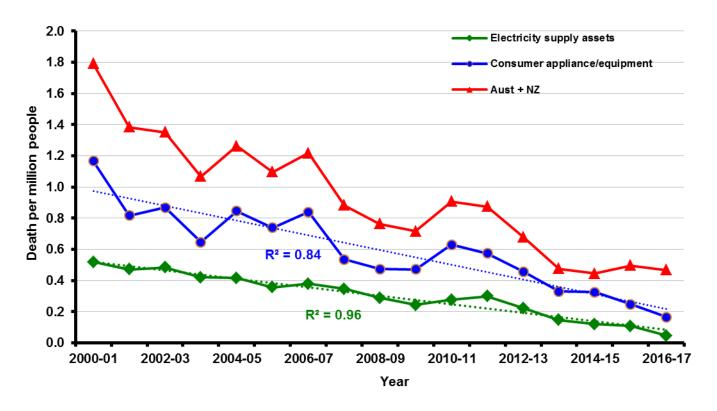
GRAPH 1.9 Electrical Deaths Sorted by Victim Categories



GRAPH 1.10 Trends by Victim Categories with Three Year Moving Average

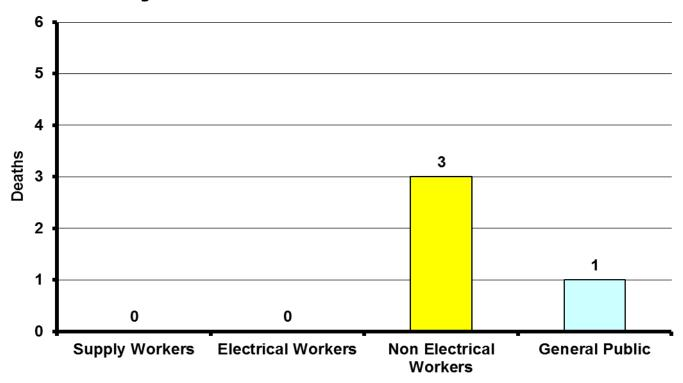


GRAPH 1.11 Trends by Asset Type with Three Year Moving Average

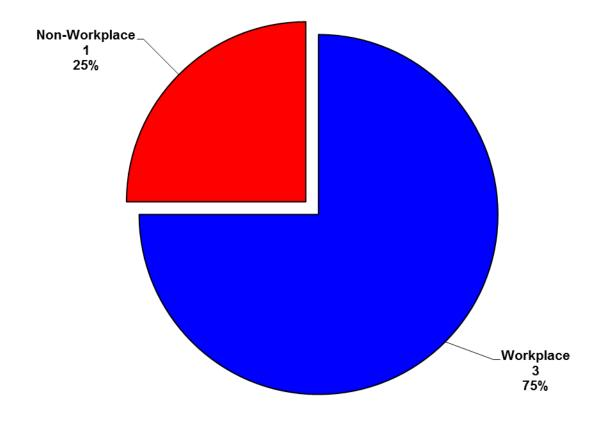


2. Fatalities involving Network Assets

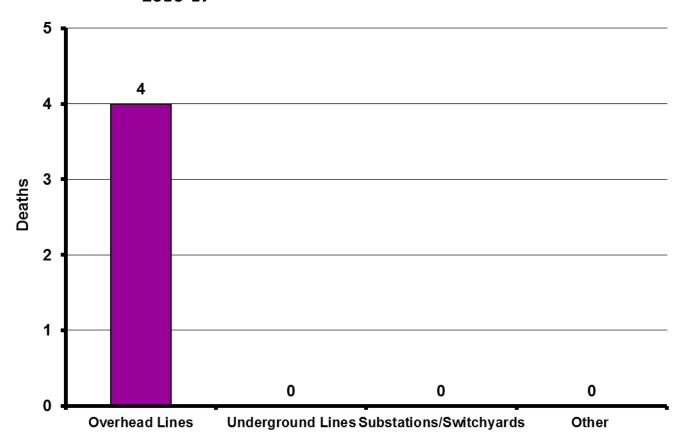
GRAPH 2.1 Deaths Involving Electricity Supply Assets Sorted by Victim categories – 2016-17



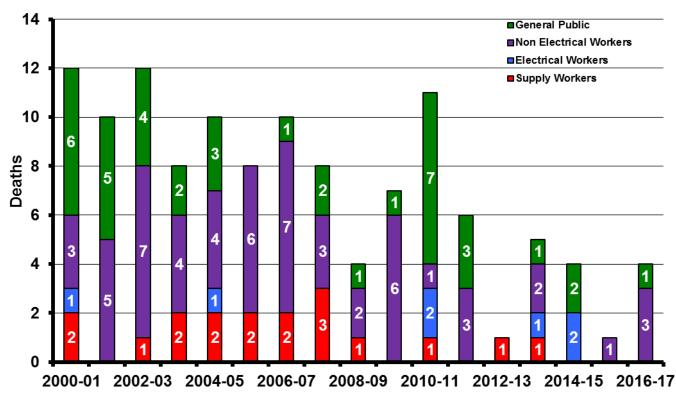
GRAPH 2.2 Deaths Involving Electricity Supply Assets: Work Place versus Non-Workplace - 2016-17



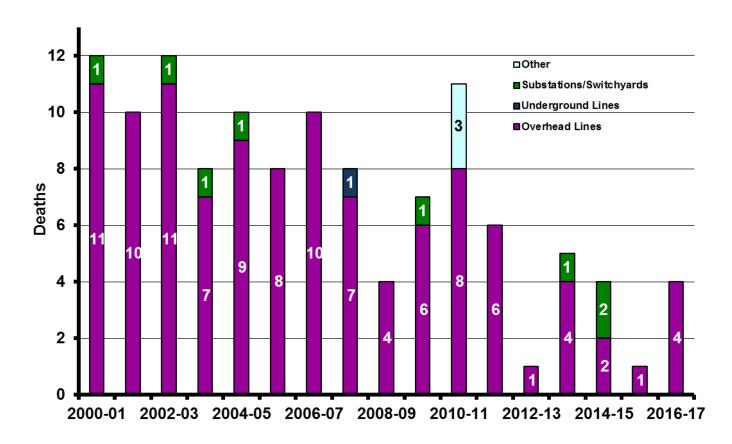
GRAPH 2.3 Deaths Involving Electricity Supply Assets Sorted by Asset Types - 2016-17



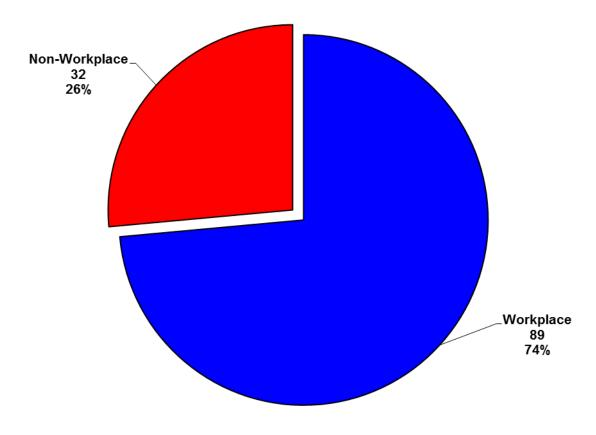
GRAPH 2.4 Deaths Involving Electricity Supply Assets by Victim Categories



GRAPH 2.5 Deaths Involving Electricity Supply Assets Sorted by Asset Types

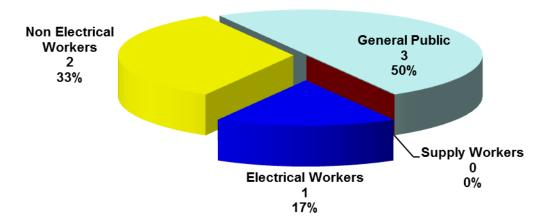


GRAPH 2.6 Deaths Involving Electricity Supply Assets: Workplace versus Non-Workplace




3. Fatalities involving Consumer Installations and Equipment

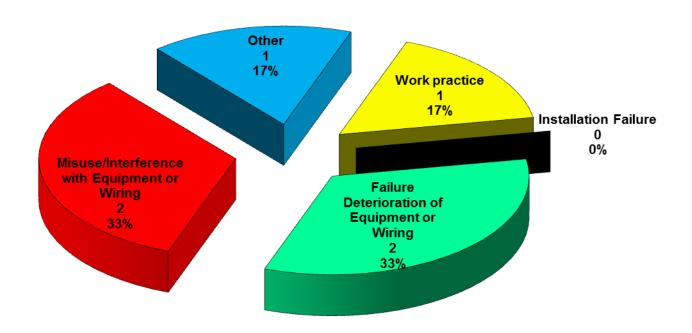
GRAPH 3.1 Deaths Involving Consumer Installations, Appliances or Equipment Sorted by Victim Categories – 2016-17




GRAPH 3.2 Deaths Involving Consumer Installations or equipment at the workplace Sorted by Location – 2016-17



GRAPH 3.3 Contributing factors for Electrical Deaths Involving Consumer Installations or Equipment – 2016-17



GRAPH 3.4 Deaths Involving Consumer Installations (Fixed Wiring) or Equipment -2016-17



4. Fatal Electrical Accidents Since July 2000

YEAR	ACT	NSW	NT	QLD	SA	TAS	VIC	WA	AUST	NZ	TOTAL
2000/01	0	9	2	10	7	0	5	4	37	2	39
2001-02	1	3	1	3	2	3	1	2	16	5	21
2002-03	1	13	0	1	1	4	0	7	27	8	35
2003-04	0	10	1	2	1	0	1	3	18	2	20
2004-05	0	11	2	8	2	1	1	4	29	7	36
2005-06	0	6	3	3	0	0	6	3	21	3	24
2006-07	0	3	1	6	1	2	2	5	20	10	30
2007-08	0	0	0	5	0	0	1	1	7	5	12
2008-09	0	4	0	3	1	0	1	4	13	3	16
2009-10	0	5	2	5	2	0	9	2	25	3	28
2010-11	0	7	1	6	1	1	4	4	24	4	28
2011-12	1	6	0	4	1	0	1	0	13	1	14
2012-13	0	3	0	3	2	0	1	2	11	2	13
2013-14	0	5	1	1	1	0	2	1	11	1	12
2014-15	0	2	1	3	2	0	1	2	11	1	12
2015-16	0	7	0	2	0	1	5	1	16	2	18
2016-17	0	3	0	5	0	0	2	0	10	0	10

5. Summary of Electrical Fatality Reports 2016-17

ELECTRICITY DISTRIBUTOR/SUPPLY AUTHORITY EQUIPMENT

Legend:

A Supply Worker

B Electrical Worker

C Non Electrical Worker

D General Public

		A	СТ	•		NS	SW	•		N	T	•		QI	LD	•	SA				
_	Α	В	С	D	Α	В	С	D	Α	В	С	D	Α	В	С	D	Α	В	С	D	
Overhead Line	0	0	0	0	0	0	0	0	0	0	0	0	0	0	3	1	0	0	0	0	
Underground Line	0	0	0	0	0	0	0	0	0	0	0	0	0	0	0	0	0	0	0	0	
Substation/Switchyard	0	0	0	0	0	0	0	0	0	0	0	0	0	0	0	0	0	0	0	0	
Other	0	0	0	0	0	0	0	0	0	0	0	0	0	0	0	0	0	0	0	0	
TOTAL	0	0	0	0	0	0	0	0	0	0	0	0	0	0	3	1	0	0	0	0	
TOTAL	0					())		4				0				

		T/	AS			V	IC			W	/A			N	ΙZ			TO	ΓAL		Total
	Α	В	С	D	Α	В	С	D	Α	В	С	D	Α	В	С	D	Α	В	С	D	
Overhead Line	0	0	0	0	0	0	0	0	0	0	0	0	0	0	0	0	0	0	3	1	4
Underground Line	0	0	0	0	0	0	0	0	0	0	0	0	0	0	0	0	0	0	0	0	0
Substation/Switchyard	0	0	0	0	0	0	0	0	0	0	0	0	0	0	0	0	0	0	0	0	0
Other	0	0	0	0	0	0	0	0	0	0	0	0	0	0	0	0	0	0	0	0	0
TOTAL	0	0	0	0	0	0	0	0	0	0	0	0	0	0	0	0	0	0	3	1	4
TOTAL	0				0					0)						

CONSUMER INSTALLATIONS (Installation of Fixed **Equipment**)

Legend:

Supply Worker

A B C Electrical Worker

Non Electrical Worker

General Public

		ACT				NS	SW	•		N	T		•	Q	LD	•	SA				
	Α	В	С	D	Α	В	С	D	Α	В	С	D	Α	В	С	D	Α	В	С	D	
Work practice	0	0	0	0	0	0	0	0	0	0	0	0	0	0	0	0	0	0	0	0	
Installation Failure	0	0	0	0	0	0	0	0	0	0	0	0	0	0	0	0	0	0	0	0	
Failure Deterioration of Equipment or Wiring	0	0	0	0	0	0	1	0	0	0	0	0	0	0	0	0	0	0	0	0	
Misuse/Interference with Equipment or Wiring	0	0	0	0	0	0	1	0	0	0	0	0	0	0	0	0	0	0	0	0	
Other	0	0	0	0	0	0	0	1	0	0	0	0	0	0	0	0	0	0	0	0	
TOTAL	0	0	0	0	0	0	2	1	0	0	0	0	0	0	0	0	0	0	0	0	
TOTAL	0					3			0				0				0				

		T	AS			V	IC			W	Ά			N	ΙZ			TO	TAL		Total
	Α	В	С	D	Α	В	С	D	Α	В	С	D	Α	В	С	D	Α	В	С	D	
Work practice	0	0	0	0	0	1	0	0	0	0	0	0	0	0	0	0	0	1	0	0	1
Installation Failure	0	0	0	0	0	0	0	0	0	0	0	0	0	0	0	0	0	0	0	0	0
Failure Deterioration of Equipment or Wiring	0	0	0	0	0	0	0	0	0	0	0	0	0	0	0	0	0	0	1	0	1
Misuse/Interference with Equipment or Wiring	0	0	0	0	0	0	0	1	0	0	0	0	0	0	0	0	0	0	1	1	2
Other	0	0	0	0	0	0	0	0	0	0	0	0	0	0	0	0	0	0	0	1	1
TOTAL	0	0	0	0	0	1	0	1	0	0	0	0	0	0	0	0	0	1	2	2	5
TOTAL	0					-	2 0 0 5						5								

CONSUMER EQUIPMENT (Appliance or Accessories)

<u>Legend</u>:

Supply Worker

B C Electrical Worker

Non Electrical Worker

D General Public

		A	СТ			NS	SW	•		N	T			Q	LD	•	SA			
	Α	В	С	D	Α	В	С	D	Α	В	С	D	Α	В	С	D	Α	В	С	D
Work practice	0	0	0	0	0	0	0	0	0	0	0	0	0	0	0	0	0	0	0	0
Installation Failure	0	0	0	0	0	0	0	0	0	0	0	0	0	0	0	0	0	0	0	0
Failure Deterioration of								***************************************												
Equipment or Wiring	0	0	0	0	0	0	0	0	0	0	0	0	0	0	0	1	0	0	0	0
Misuse/Interference with Equipment or Wiring	0	0	0	0	0	0	0	0	0	0	0	0	0	0	0	0	0	0	0	0
Other	0	0	0	0	0	0	0	0	0	0	0	0	0	0	0	0	0	0	0	0
TOTAL	0	0	0	0	0	0	0	0	0	0	0	0	0	0	0	1	0	0	0	0
TOTAL	0						0		0			1				0				

		T	AS			٧	IC			V	/A			N	ΙZ			TO	TAL		Total
	Α	В	С	D	Α	В	С	D	Α	В	С	D	Α	В	С	D	Α	В	С	D	
Work practice	0	0	0	0	0	0	0	0	0	0	0	0	0	0	0	0	0	0	0	0	0
Installation Failure	0	0	0	0	0	0	0	0	0	0	0	0	0	0	0	0	0	0	0	0	0
Failure Deterioration of	***************************************	***************************************	***************************************	***************************************	***************************************	***************************************	***************************************	***************************************	***************************************		***************************************	***************************************		***************************************	***************************************	***************************************	***************************************	***************************************	***************************************	***************************************	***************************************
Equipment or Wiring	0	0	0	0	0	0	0	0	0	0	0	0	0	0	0	0	0	0	0	1	1
Misuse/Interference with Equipment or Wiring	0	0	0	0	0	0	0	0	0	0	0	0	0	0	0	0	0	0	0	0	0
Other	0	0	0	0	0	0	0	0	0	0	0	0	0	0	0	0	0	0	0	0	0
TOTAL	0	0	0	0	0	0	0	0	0	0	0	0	0	0	0	0	0	0	0	1	1
TOTAL	0					()				0		0 1								